MathWorks AUTOMOTIVE CONFERENCE 2022 North America

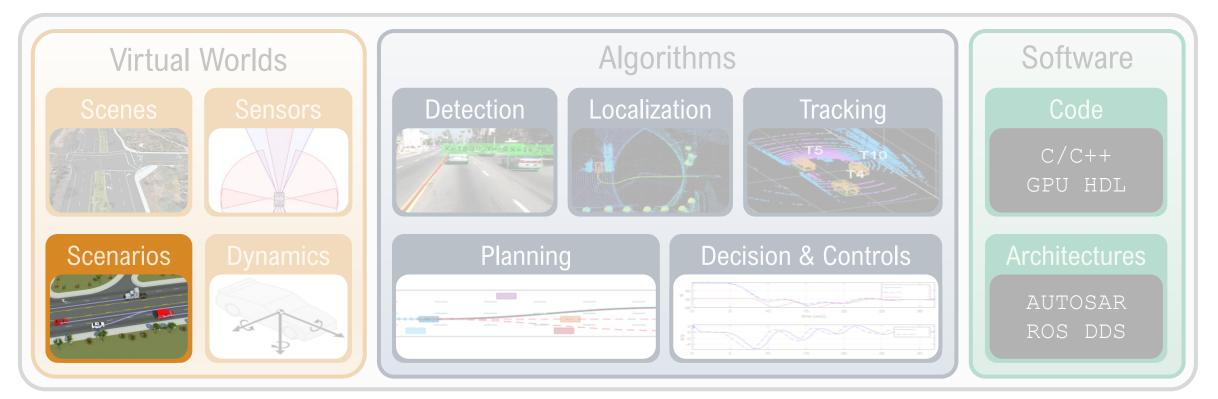
Design and Simulate Scenarios for Automated Driving Applications

Shusen Zhang, MathWorks





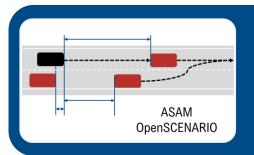
Develop Automated Driving Applications with MATLAB, Simulink, & RoadRunner



		Developme	ent Platform		
Analyze	Simulate	Design	Deploy	Integrate	Test



Design and Simulate Scenarios

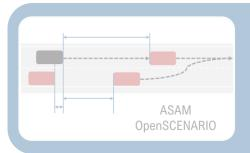


Interface with OpenSCENARIO





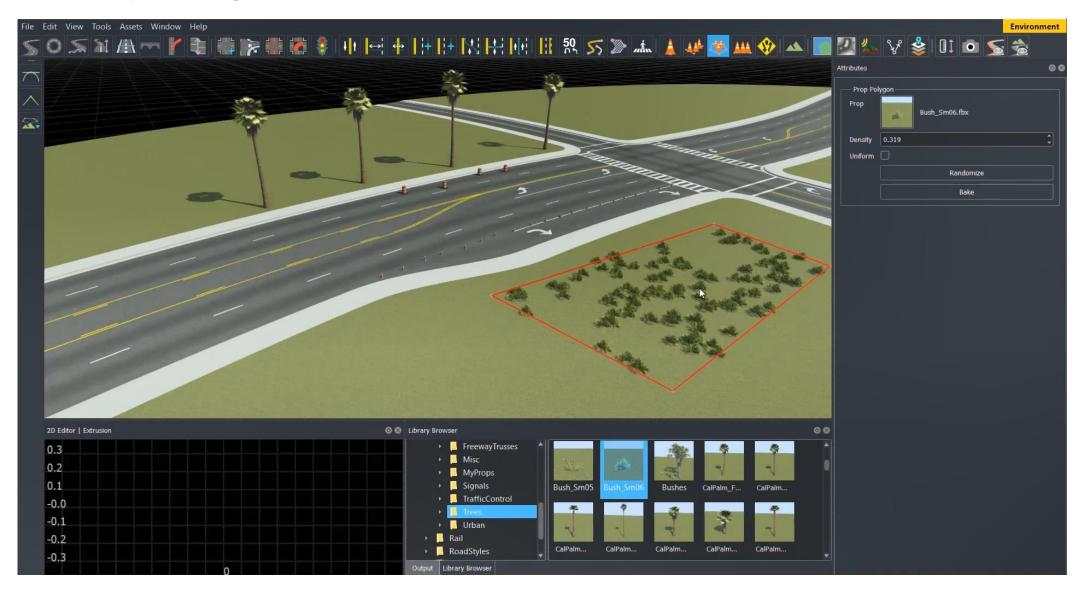
Design and Simulate Scenarios



Interface with OpenSCENARIO



Interactively design scenes with RoadRunner



Interactively design scenarios with RoadRunner Scenario

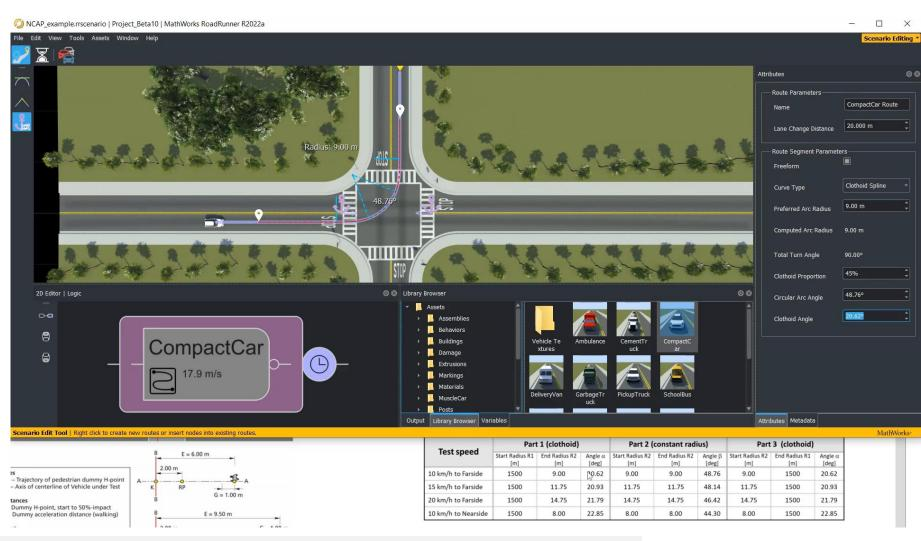
Scenario Edit Tool | Right click to create new routes or insert nodes into existing routes

- 💋 SpeedBump Actions.rrscenario | 22a Project | MathWorks RoadRunner R2022a View Tools Assets Window Help renario Editino Attributes SK_MuscleCar Name Actor Id Color SK_MuscleCar.fbx_rr Vehicle Type Behavior Point Offsets Enable Anchoring eedBumn Lock To Ancho Forward Offset Forward Offset 2D Editor | Logic Assets) Front Reference Lin Actions O Back 8 8 Building Lane Offset SK_MuscleCar Road Edge Relative To Develope Extrusion Left Lane 17.9 m/s Offcot From 🔵 Right Lane Posts 1 lane(s) Props **Place Actors** With Road An Attributes Metadata
- Add various vehicles
- Follow road network
- Speed change actions
- Lane change actions
- Lateral offset actions



Design actor paths and trajectories

- Cubic interpolation
- Clothoid interpolation
- EuroNCAP (clothoidarc-clothoid)





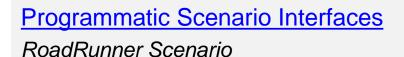
Route Timing Tool RoadRunner Scenario

Programmatically vary scenario parameters

MATLAB, gRPC, and Command-line APIs

- Define scenario variables in editor
- Set variables programmatically from API
- Run simulations
- Export to OpenSCENARIO

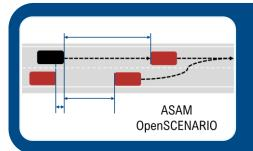






Design and Simulate Scenarios

- Design paths and scenario logic
- Relocate scenarios to different scenes
- Programmatically vary parameters



Interface with OpenSCENARIO




Export scenarios to OpenSCENARIO V1.x and V2.0









MathWorks is an ASAM Member and actively participates in OpenSCENARIO 2.0 Implementers forum



Export to ASAM OpenSCENARIO

RoadRunner Scenario

Import and edit trajectories from OpenSCENARIO V1.x

- Import trajectories from OpenSCENARIO V1.x
- Interactive edit
 trajectories
- Relocate trajectories in different scenes
- Extract the path for use with scenario logic

RoadRunner Scenario

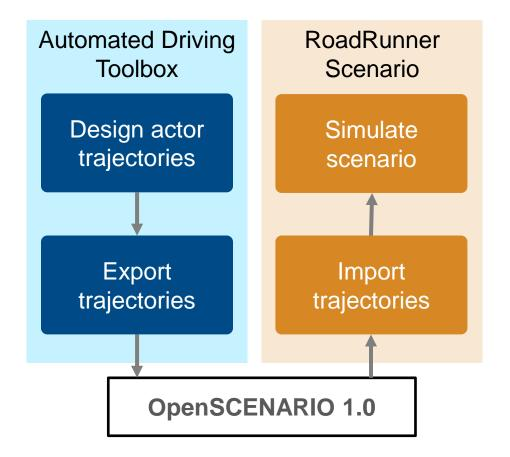
Imported.rrscenario | 22a Project | MathWorks RoadRunner R2022a View Tools Assets Window Help enario Editino 2 Attribute Route Parameters (32) Name Route_Ego Timing Data (33) dols шкшш 2D Editor | Timing Profi 🛇 🚳 🗌 Library Browse 50m Assemblies 40m 30m 20m Marking 10m Posts -10m Attributes Metadata Ite Timing Tool | Select and drag points to assig

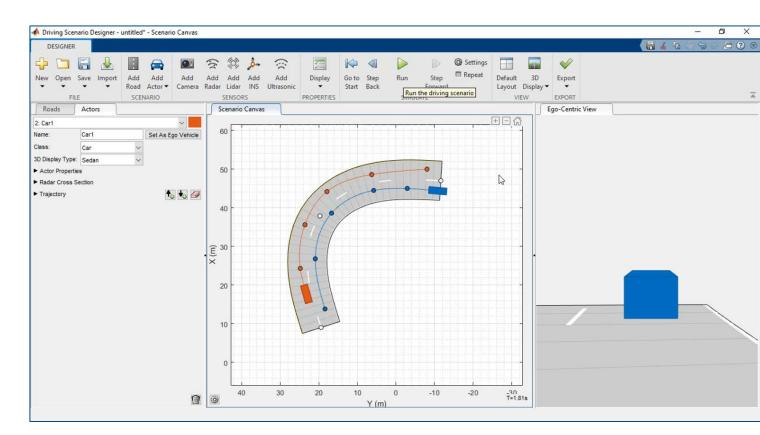
Import Trajectories from ASAM OpenSCENARIO Files



10

Migrate trajectories from Driving Scenario Designer (DSD) to RoadRunner Scenario



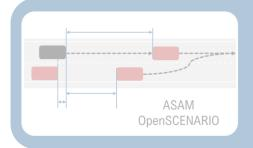






Design and Simulate Scenarios

- Design paths and scenario logic
- Relocate scenarios to different scenes
- Programmatically vary parameters



Interface with OpenSCENARIO

- Export to OpenSCENARIO v2.0
- Export to OpenSCENARIO v1.x
- Import trajectories from OpenSCENARIO v1.0



Simulate scenarios with actor behaviors in multiple simulators

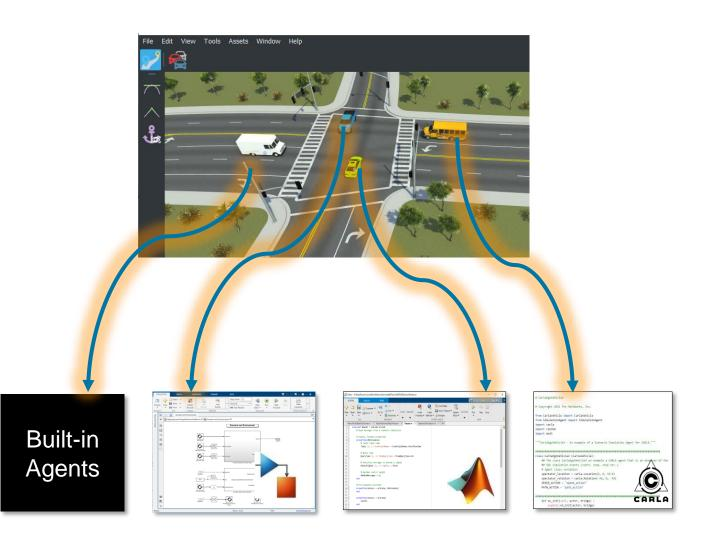
RoadRunner Scenario connects with actors in MATLAB, Simulink, and CARLA

Actors write scenario states

• Their pose and velocity for each scenario simulation step

Actors can read scenario states

- Action commands (path, speed, lane change, lateral offset)
- Pose and velocity of all actors in the scenario
- Dimensions of all actors
- Map lanes and lane boundaries



Design actor behaviors in MATLAB

Interface with RoadRunner scenario through MATLAB APIs with Automated Driving Toolbox

- Connect to scenario simulation
- Read world state from the scenario
- Read actor specific supervisory actions from scenario
- Write actor states to the scenario
- Report errors, warnings to the scenario

```
✓ Scenario Simulation
```

Simulink.ScenarioSimulation Create, access, and control scenario simulation

✓ Actor Modeling				
convertToStruct	Convert actor to MATLAB structure			
get	Get scenario or static attribute of actor			
getAction	Get actions associated with actor			
getAttribute	Get runtime attribute of actor			
setAttribute	Set runtime attribute of actor			
getAttribute	Return static attribute of actor			

```
obj.mScenarioSimulationHdl = ...
Simulink.ScenarioSimulation.find( ...
'ScenarioSimulation', 'SystemObject', obj);
obj.mActorSimulationHdl = Simulink.ScenarioSimulation.find( ...
'ActorSimulation', 'SystemObject', obj);
obj.mActor.pose = ...
obj.mActorSimulationHdl.getAttribute('Pose');
```

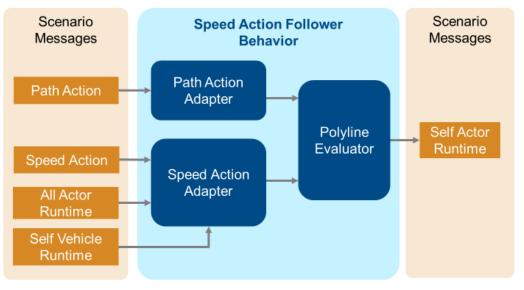
```
obj.mActor.velocity = ...
obj.mActorSimulationHdl.getAttribute('Velocity');
```

Simulate RoadRunner Scenarios with Actors Modeled in MATLAB

RoadRunner Scenario, Automated Driving ToolboxTM



Simulate with speed action follower designed in MATLAB



- Design speed action follower behavior in MATLAB
- Associate MATLAB behavior with actor in RoadRunner Scenario
- Simulate and visualize results

📣 MATLAB R2022a - prerelease use × 🌶 cenario I. I MathWorks RoadRunner R2022 🔔 Mark▼ ^{le} Edit % at a rate of 3 m/s2 until it achieve same speed as leadCar 249 250 % Start the scenario and wait for the simulation to complete. 251 rrSim.set('SimulationCommand', 'Start'); 252 while strcmp(rrSim.get('SimulationStatus'), 'Running') 253 pause(1); Sten Size: 0.02000 s * Max Time: 1000.000 sec 254 end 255 %% % Read the logged data using the get method of Simulink.Scenari 256 257 % object. 258 data = rrSim.get('SimulationLog') 259 %% % Use the helperVisualizeSpeedFollowerVelocityProfile function 260 261 % simulation results. 262 hFigResults = helperVisualizeSpeedFollowerVelocityProfile(data, 1 263 %% 264 % Close the figure. close(hFigResults) 265 266 %% 2D Editor | Logic Playback O O Library Browser 00 267 % Examine the simulation results Ϋ́ς Δese Command Window fx >> CAF Metadata Attributes Simulatio In 254 Col 4 Busy Zoom: 125% windows-1252 1 F script

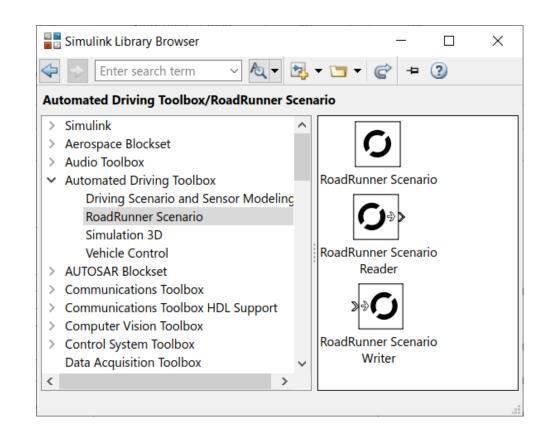
Speed Action Follower with RoadRunner Scenario RoadRunner Scenario, Automated Driving ToolboxTM



Design actor behaviors in Simulink

Interface with RoadRunner Scenario using blocks from Automated Driving Toolbox

- RoadRunner Scenario
 - Establish a model's interface with scenario
- RoadRunner Scenario Reader
 - Read the world state: Actor pose, velocity, color, supervisory actions
- RoadRunner Scenario Writer
 - Write an actor's state to scenario
 - Report errors, warnings to scenario

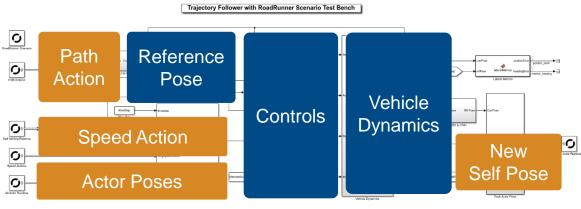


Simulate RoadRunner Scenarios with Actors Modeled in Simulink

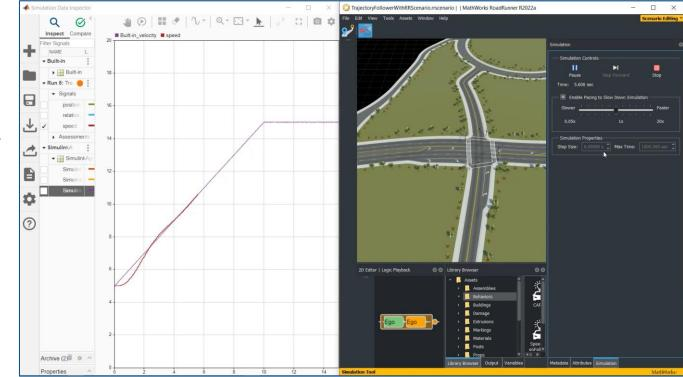
RoadRunner Scenario, Automated Driving ToolboxTM



Simulate with trajectory follower designed in Simulink



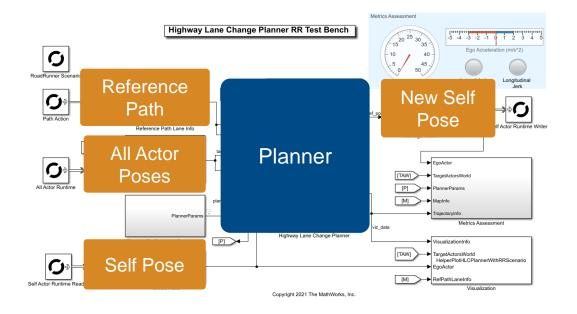
- Explore built-in trajectory following behavior with linear velocity
- Design actor behavior in Simulink which includes controls and dynamics
- Simulate and compare results



Trajectory Follower with RoadRunner Scenario RoadRunner Scenario, Automated Driving ToolboxTM



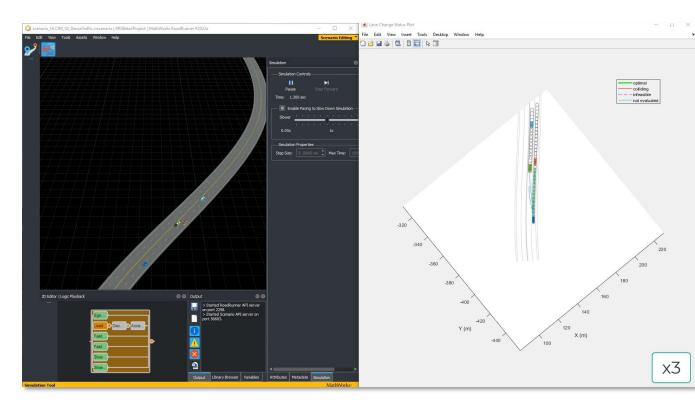
Simulate with lane change planner designed in Simulink



- Design ego actor to implement planner
- Define trajectories and logic for target actors
- Visualize possible and selected ego trajectories

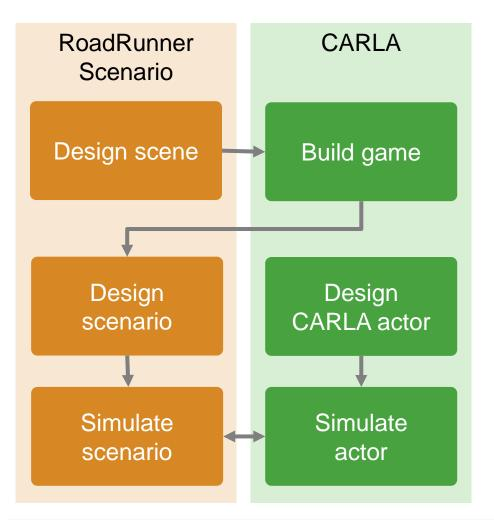
Highway Lane Change Planner with RoadRunner Scenario

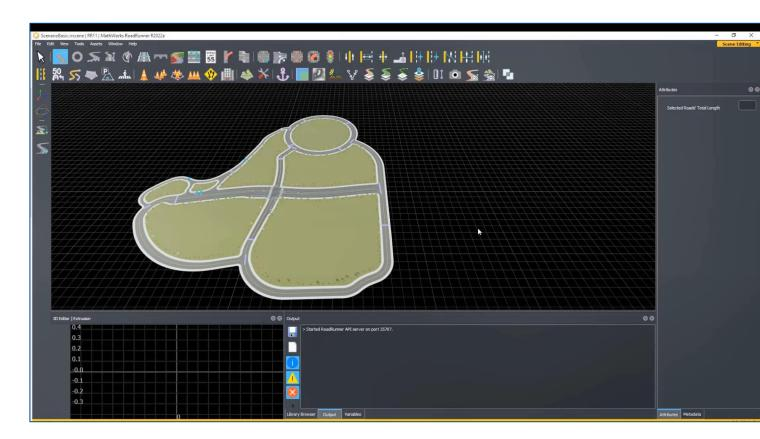
RoadRunner Scenario, Automated Driving Toolbox[™], Navigation Toolbox[™]





Simulate with actor behaviors designed in CARLA





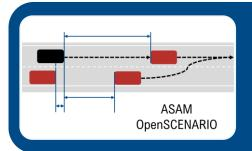
Cosimulate Actors with CARLA RoadRunner Scenario





Design and Simulate Scenarios

- Design paths and scenario logic
- Relocate scenarios to different scenes
- Programmatically vary parameters

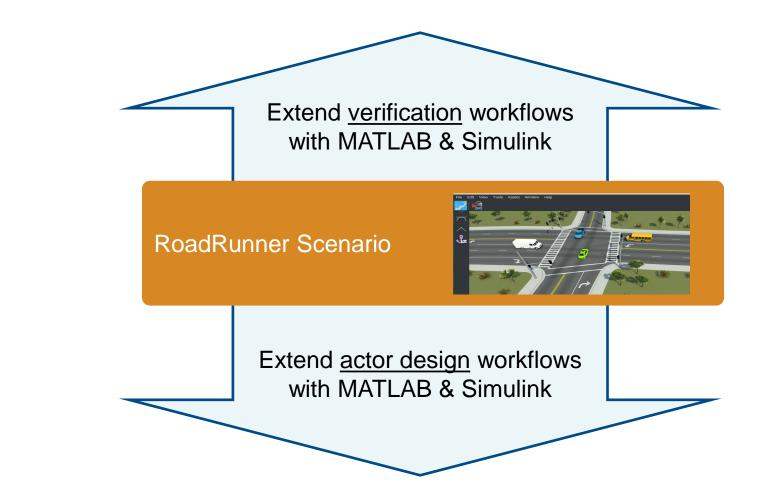


Interface with OpenSCENARIO

- Export to OpenSCENARIO v2.0
- Export to OpenSCENARIO v1.x
- Import trajectories from OpenSCENARIO v1.0

- Author actor behaviors in MATLAB
- Author actor behaviors in Simulink
- Author actor behaviors in CARLA

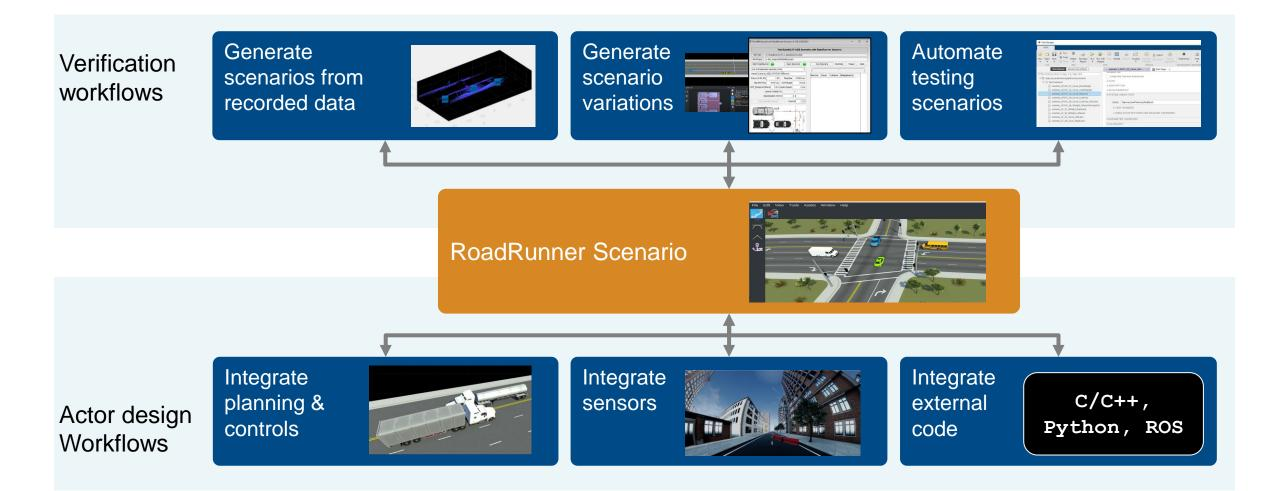
Partner with MathWorks to extend scenario workflows



Engage with MathWorks engineers through proof-of-concept projects or Consulting Services to extend scenario workflows



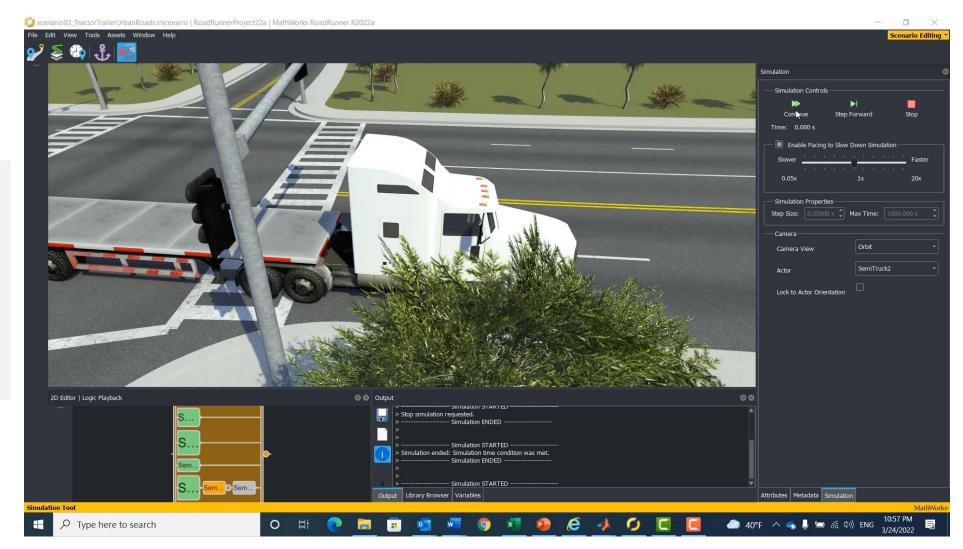
Partner with MathWorks to extend scenario workflows



Engage with MathWorks engineers through proof-of-concept projects or Consulting Services to extend scenario workflows



Partner with MathWorks to extend workflows for tractor trailer

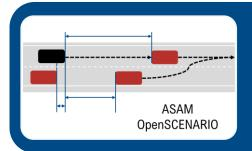


Engage with MathWorks engineers through proof-of-concept projects or Consulting Services to extend scenario workflows



Design and Simulate Scenarios

- Design paths and scenario logic
- Relocate scenarios to different scenes
- Programmatically vary parameters



Interface with OpenSCENARIO

- Export to OpenSCENARIO v2.0
- Export to OpenSCENARIO v1.x
- Import trajectories from OpenSCENARIO v1.0

- Author actor behaviors in MATLAB
- Author actor behaviors in Simulink
- Author actor behaviors in CARLA

MathWorks AUTOMOTIVE CONFERENCE 2022 North America

Thank you



© 2022 The MathWorks, Inc. MATLAB and Simulink are registered trademarks of The MathWorks, Inc. See *mathworks.com/trademarks* for a list of additional trademarks. Other product or brand names may be trademarks or registered trademarks of their respective holders.